# F321: Atoms, Bonds and Groups Structure & Bonding – Mark Scheme

1. (i) (Electrostatic) attraction between oppositely charged ions. ✓

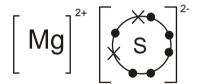
> IGNORE force IGNORE references to transfer of electrons MUST be ions, not particles

> > 1

Mg shown with either 8 of 0 electrons (ii)

S shown with 8 electrons with 2 crosses and 6 dots (or vice versa) ✓

Correct charges on both ions ✓



Mark charges on ions and electrons independently

For first mark, if 8 electrons are shown around the Mg then 'extra electrons' around S must match the symbol chosen for electrons around Mg

Shell circles not required

IGNORE inner shell electrons

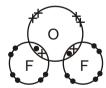
Brackets are not required

2

[3]

2. Electron pairs in covalent bonds shown correctly using dots and (i) crosses in a molecule of the  $F_2O$ 

Lone pairs correct on O and both F atoms ✓



Must be 'dot-and-cross' circles for outer shells NOT needed

**IGNORE** inner shells

Non-bonding electrons of O do not need to be shown as pairs Non-bonding electrons of F do not need to be shown as pairs

2

(ii) Predicted bond angle 104 – 105°. ✓

**ALLOW**  $103 - 105^{\circ}$  ( $103^{\circ}$  is the actual bond angle)

There are 2 bonded pairs and 2 lone pairs ✓ Lone pairs repel more than bonded pairs ✓

mentioned

ALLOW responses equivalent to second marking point. e.g.
There are 4 pairs of electrons and 2 of these are lone pairs
ALLOW 'bonds' for 'bonded pairs'
DO NOT ALLOW 'atoms repel'
DO NOT ALLOW electrons repel
ALLOW LP for 'lone pair'
ALLOW BP for bonded pair
ALLOW LP repel more if bonded pairs have already been

[5]

3

3. (i) (At least) two NH<sub>3</sub> molecules with correct dipole shown with at least one H with  $\delta^+$  and one N with  $\delta^- \checkmark$ 

**DO NOT ALLOW** first mark for ammonia molecules with incorrect lone pairs

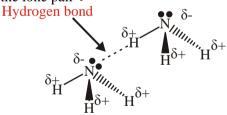
**DO NOT ALLOW** first mark if  $H_2O$ ,  $NH_2$  or NH is shown

(Only) one hydrogen bond from N atom on one molecule to a H atom on another molecule  $\checkmark$ 

**ALLOW** hydrogen bond need not be labelled as long as it clear the bond type is different from the covalent N–H bond

**ALLOW** a line (i.e. looks like a covalent bond) as long as it is labelled 'hydrogen bond)

Lone pair shown on the N atom and hydrogen bond must hit the lone pair  $\checkmark$ 



ALLOW 2-D diagrams

**ALLOW** two marks if water molecules are used. One awarded for a correct hydrogen bond and one for the involvement of lone pair

3

(ii) Liquid H<sub>2</sub>O is denser than solid ✓
 In solid state H<sub>2</sub>O molecules are held apart by hydrogen bonds

**OR** ice has an open lattice ✓

**ORA** 

ALLOW ice floats for first mark

OR

 $H_2O$  has a relatively high boiling point **OR** melting point  $\checkmark$ 

ALLOW higher melting OR boiling point than expected DO NOT ALLOW H<sub>2</sub>O has a high melting / boiling point

(relatively strong) hydrogen bonds need to be broken

**OR** a lot of energy is needed to overcome hydrogen bonds

**OR** hydrogen bonds are strong ✓

ALLOW other properties caused by hydrogen bonding not mentioned within the specification

 $\it E.g.\ high\ surface\ tension-strong\ hydrogen\ bonds\ on\ the\ surface$ 

2

[5]

**4.** Mg has a **giant** structure ✓

Metallic OR delocalised seen spelt correctly at least ONCE

Mg has **metallic** bonding OR description of metallic bonding as positive ions and **delocalised** electrons  $\checkmark$ 

(There is electrostatic attraction between) positive ions and electrons  $\checkmark$ 

**DO NOT ALLOW** as label nuclei **OR** protons for positive ions **ALLOW labelled** diagram of metallic bonding for second and third marks



Lattice must have at least two rows of positive ions. If a Mg ion is shown it must correct charge

**ALLOW** for labels: + ions, positive ions, cations

DO NOT ALLOW as label nuclei OR protons for positive ions

ALLOW e or e as label for electron

DO NOT ALLOW '-' without label for electron

Cl has a simple molecular **OR** simple covalent (lattice) ✓

**Covalent OR molecule OR molecular** seen spelt correctly at least **ONCE** 

ALLOW Cl is a (covalent) molecule

Cl has van der Waals' forces (between molecules)

OR

Cl has instantaneous dipole-induced dipoles

OR

temporary dipole−temporary dipole ✓

IGNORE Cl has intermolecular bonding

van der Waals' forces are weak and metallic bonds are strong

OR

van der Waals' forces are weaker than metallic bonds

OR

Less energy is needed to overcome van der Waals' than metallic bonds ✓

ALLOW ECF from incorrect descriptions of giant structure with strong bonds; e.g. Mg has giant ionic structure ALLOW ECF from any incorrect intermolecular forces e.g. permanent dipole—dipole from marking point 5 ALLOW vdW easier to break ORA

[6]

5. giant covalent (lattice) ✓

layers ✓

## Each of the three properties below must be linked to explanation

good conductor – because it has mobile electrons **OR** delocalised electrons **OR** electrons can move ✓

*high melting / boiling point* – because strong **OR** covalent bonds have to be broken ✓

soft – because there are van der Waals' forces OR intermolecular forces OR weak bonds OR weak forces between the layers

## OR

soft – because layers can slide ✓

Use annotations with ticks, crosses etc. for this part.

All five marking points are independent

ALLOW giant atomic OR giant molecular OR macromolecular

ALLOW planes OR sheets

Allow diagram showing at least two layers

Electron(s) must be spelt correctly ONCE

**DO NOT ALLOW** 'strong ionic bonds' **OR** strong metallic bonds.

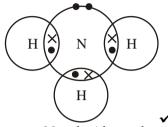
[5]

### 6. (i) a shared pair of electrons 🗸

ALLOW any response that communicates electron pair **ALLOW** shared pairs

1

(ii)



Must be 'dot-and-cross'

circles for outer shells NOT needed

IGNORE inner shells

Non-bonding electrons of N do not need to be shown as a pair

1

Shape: pyramidal **OR** (trigonal) pyramid ✓

Explanation:

There are 3 bonded pairs and 1 lone pair ✓

Lone pairs repel more than bonded pairs ✓

ALLOW 'bonds' for 'bonded pairs'

DO NOT ALLOW 'atoms repel'

DO NOT ALLOW electrons repel

ALLOW LP for 'lone pair'

ALLOW BP for bonded pair

[5]

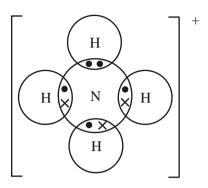
5

(i)  $1s^22s^22p^63s^23p^6 \checkmark$  *ALLOW subscripts* 7.

1

3

(ii)



'Dot-and-cross' diagram to show four shared pairs of electrons one of which is a dative covalent bond (which must consist of the same symbols)  $\checkmark$ 

IGNORE inner shells

IGNORE '+' sign BUT DO NOT ALLOW a '-' sign.

Brackets and circles not required

1

(iii) tetrahedral ✓

109.5° ✓

*ALLOW* 109 – 110°

2

(iv) ions **OR** electrons cannot move in a solid  $\checkmark$ 

ions can move **OR** are mobile in solution ✓

ALLOW ions can move in liquid

DO NOT ALLOW ions can move when molten

ALLOW 1 mark for:

'Ions can only move in solution'

2

[6]



regular arrangement of **labelled** + ions with some attempt to show electrons  $\checkmark$ 

scattering of labelled electrons between other species

## OR

a statement anywhere of **delocalised** electrons (can be in text below) ✓

metallic bond as (electrostatic) **attraction** between the electrons and the positive ions  $\checkmark$ 

Lattice must have at least 2 rows of positive ions
If a metal ion is shown (e.g. Na<sup>+</sup>), it must have the correct charge

**ALLOW** for labels: + ions, positive ions, cations
If '+' is unlabelled in diagram, award the label for '+' from a
statement of 'positive ions' in text below

**DO NOT ALLOW** as label or text positive atom **OR** protons **OR** nuclei

ALLOW e OR e as label for electron
DO NOT ALLOW '-' as label for electron

[3]

**9.** (i) 
$$4 \text{ Na} + \text{O}_2 \rightarrow 2 \text{ Na}_2\text{O}$$

**OR** 2 Na + 
$$\frac{1}{2}$$
 O<sub>2</sub>  $\rightarrow$  Na<sub>2</sub>O  $\checkmark$ 

**ALLOW** correct multiples including fractions **IGNORE** state symbols

(ii) (electrostatic) attraction between oppositely charged ions✓

1

1

Na shown with either 8 or 0 electrons

### **AND**

O shown with 8 electrons with 6 crosses and 2 dots (or vice versa)  $\checkmark$ 

Correct charges on both ions ✓

For 1st mark, if 8 electrons shown around cation then 'extra' electron(s) around anion must match symbol chosen for electrons in cation
Shell circles not required

IGNORE inner shell electrons

**ALLOW**:  $2[Na^+]$   $2[Na]^+$   $[Na^+]_2$  (brackets not required)

**DO NOT ALLOW**  $[Na_2]^{2+} / [Na_2]^{+} / [2Na]^{2+}$ 

**DO NOT ALLOW:**  $[Na_2]^{2+}$   $[Na_2]^{+}$   $[2Na]^{2+}$   $[Na]_2^{+}$ 

2

[4]

**10.** sodium is a (good) conductor because it has mobile electrons **OR** delocalised electrons

**OR** electrons can move ✓

sodium oxide does not conduct as a solid 🗸

sodium oxide conducts when it is a liquid 🗸

ions cannot move in a solid 🗸

ions can move **OR** are mobile when liquid ✓

Throughout this question, 'conducts' and 'carries charge' are treated as equivalent terms.

DO NOT ALLOW 'free electrons' for mobile electrons

ALLOW poor conductor OR bad conductor

'Sodium oxide only conducts when liquid' is insufficient to award 'solid conductivity' mark

ALLOW ions are fixed in place

IGNORE electrons

IGNORE charge carriers

**IGNORE** 'delocalised ions' or 'free ions' for mobile ions Any mention of electrons moving is a **CON** 

[5]

**11.** (i)

Shape of water with at least one H with  $\delta+$  and at least one O with  $\delta-\checkmark$ 

H-bond between H in one water molecule and a lone pair of an O in another water molecule ✓

hydrogen bond labelled

OR H<sub>2</sub>O has hydrogen bonding ✓

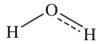
all marks can be awarded from a labelled diagram

If HO2 shown then DO NOT ALLOW 1st mark

Dipole could be described in words so it does **not** need to be part of diagram.

At least one hydrogen bond **must** clearly hit a lone pair Lone pair interaction could be described in words so it does **not** need to be part of diagram.

**DO NOT ALLOW** hydrogen bonding if described in context of intramolecular bonding, ie



3

1

(ii) no hydrogen bonding

OR

weaker intermolecular forces 🗸

DO NOT ALLOW 'weaker'/ 'weak' hydrogen bonding

**ALLOW** weaker van der Waals' forces **ALLOW** weaker dipole-dipole interactions

DO NOT ALLOW 'weak intermolecular forces'

(ie comparison essential here)

DO NOT ALLOW 'no intermolecular forces'

[4]

**12.** (i)



positive ions (1) electrons (1) (must be labelled)

2

1

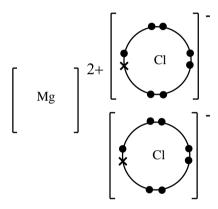
(ii) the electrons move (1)

[3]

13. (i) attraction between oppositely charged ions

1

(ii)



Mg and Cl both with 8 electrons in outer shell, (accept 0 electrons for Mg) Cl must have one dot to seven crosses or vice versa (1) correct charges on each ion (1)

2

3

(iii) MgCl<sub>2</sub> does not conduct when solid because ions are fixed in lattice (1)
 H<sub>2</sub>O does not conduct as there are no free charge carriers/water molecules are uncharged (1)
 MgCl<sub>2</sub> conducts when aqueous because ions are free to move (1)

[6]

To boil  $Cl_2$ , van der Waals' forces/intermolecular forces are broken (with van der Waals/intermolecular spelt correctly) (1)

To boil C, covalent bonds are broken (1)

covalent bonds are stronger than van der Waals' forces (1)

[3]

15. (i)  $H_2O$   $NH_3$  2 3 (1) 2 1 (1)

2

[6]

Higher melting/boiling point than expected (1) explanation: strength of H bonds that need to be broken (1) must imply that intermolecular bonds are broken

High surface tension/viscosity (1) explanation: strength of H bonds across surface (1)

16.

[6]

N.B. H electron and Ca electrons can look the same.

[5]

Lattice must have at least two rows of positive ions. If a Mg ion is shown it must correct charge *ALLOW* for labels: + ions, positive ions, cations

DO NOT ALLOW as label nuclei OR protons for positive ions

**ALLOW** e or e as label for electron

DO NOT ALLOW '-' without label for electron

Cl has a simple molecular **OR** simple covalent (lattice)  $\checkmark \checkmark \checkmark 18$ . (i) **attraction** between oppositely charges ions  $\checkmark$  1

	(ii)	shared pair of e		s' scores 1 mari	k only		2	[3]
19.	(i)	attraction of an in a (covalent)			/		2	
	<ul><li>(ii) one element attracts bonded pair more</li><li>/is more electronegative than other ✓</li></ul>							
		$\rightarrow \delta$ - on more	electronegative	e atom and $\delta$ + o	n less		2	
	electronegative element in example ✓							
		May need to lo	ok for these ma	orks below if no	t given her	e.		[4]
20.	H-bond shown between H of one molecule and O, N or F of another ✓ H-bond shown going to a lone pair ✓				[2]			
21.	(a)						3	
		element	structure	bonding				
		Mg	giant	metallic	<b>✓</b>			
		Si	giant	covalent	<b>✓</b>			
		S	simple	covalent	<b>✓</b>			

1 mark for each correct row

(b) Si has strong forces between atoms/
 covalent bonds are broken ✓
 P has weak forces between molecules/
 intermolecular forces/van der Waals' forces are broken ✓

2

(c) From Na → Al, no of **delocalised** electrons increases ✓ charge on positive ion increases/ ionic size decreases/ charge density increases ✓ attraction between + ions and electrons increases/ metallic bonding gets stronger ✓

[7]

22. (i)  $2Na(s) + Cl_2(g) \rightarrow 2NaCl(s) \checkmark \checkmark$ 1st mark for equation 2nd mark for state symbols

2

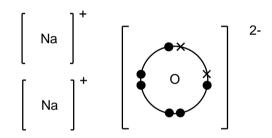
2

2

(ii) Giant ionic (lattice) or 3D  $\checkmark$  with alternating Na<sup>+</sup> and Cl<sup>-</sup>  $\checkmark$ 

[4]

23.



Also accept Na with full shell as long as it contains 'x's (as in example above)

Ignore any inner shells

correct dot and cross ✓ correct charges ✓

[2]

**24.** (i) 
$$2Na + O_2 \rightarrow Na_2O_2 \checkmark$$

1

(ii) 
$$Na_2O_2 + 2H_2O \rightarrow H_2O_2 + 2NaOH \checkmark$$

1

2

[4]

25.	(i)	(trigonal) pyramidal <b>√</b>	1
	(ii)	electron pairs repel/bonds repel /electron pairs get as far apart as possible ✓	
		lone pairs repel more/forces 'them' closer ✓	
		4 electron pairs surround central atom or N /diagram with 3 bonds and a lone pair ✓	3 [4
26.	Char	nal solution contains ions/there are mobile ions $\checkmark$ ge carriers removed as reaction takes place blid forms/ as BaSO <sub>4</sub> forms/as water forms $\checkmark$	2 [2]
27.	Bewa refer Ignor	: ionic/has ionic bonds  are of contradictions for this mark, especially ence to intermolecular forces. re 'atoms'.	2
		nite: covalent/giant molecular/macromolecular 🗸 re van der Waals', intermolecular, molecules	

## conductivity

28.

(ii)

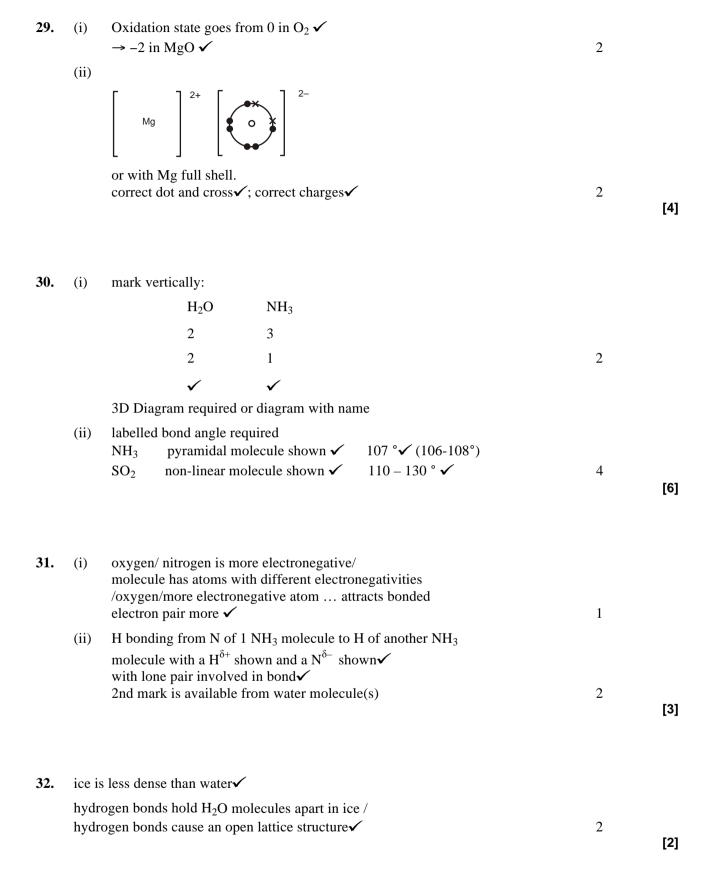
electrons move ✓

NaCl: ions cannot move/ no free ions (or electrons) / mobile ions only in solution or when molten  $\checkmark$ 2 graphite: delocalised electrons/ free electrons (between layers)/ electrons conduct ✓ Ignore lone pair melting point **both** graphite and NaCl: bonds are strong/ 1 bonds difficult to break / large amount of energy is needed to break bonds solubility NaCl: Water is polar/water has a dipole/ ions interacts with water molecules < Graphite: no interaction with water/ no intermolecular forces with water/ 2 graphite is non-polar ✓ QWC: At least 2 complete sentences in which the meaning is clear. 🗸 1 [8] (i) positive ions ✓ electrons ✓ (must be labelled) If  $Mg^{2+}$  shown then must be correct:  $Mg^{+}$  not worthy 2

Plymstock School 15

1

[3]



33.	(i)	$107^{\circ} \checkmark \text{ (accept any angle in the range } 108^{\circ} \checkmark \rightarrow 91^{\circ}\text{)}$	1	
	(ii)	electron pairs repel electron pairs/bonds go as far apart as possible✓		
		lone pairs repel more ✓	2	
				[3]
34.	attra	ction between oppositely charged ions/		
J <b>4.</b>		ositely charged atoms 🗸	1	
	oppe	ishery charged atoms V	1	
	For	CaO: correct dot and cross ✓; correct charges ✓		
	For 6	CO <sub>2</sub> : correct dot and cross ✓	3	
	$1s^22$	$s^2 2p^6 3s^2 3p^6 \checkmark$	1	[6]
				[5]
35.	(i)	dative covalent, bonded pair comes from same atom/	1	
		electron pair is donated from one atom/ both electrons are from the same atom ✓		
	(::\			
	(ii)	$Ca(NO_3)_2 \checkmark \rightarrow CaO + 2NO_2 + \frac{1}{2}O_2 \checkmark$ or double equation with $\frac{2}{2}\frac{4}{1}$	1	
				[2]
26	Uiak	a boiling point <b>or</b> difficult to break linked to strong bonds in the right		
36.		ext within Li or C	1	
	Li	conducts by delocalised/free/mobile electrons ✓ structure: giant ✓ metallic ✓	3	
		or '+ ions with a sea of electrons' for giant mark		
	C	conducts by delocalised/free/mobile electrons ✓ structure: giant ✓ covalent		
		with layers 🗸	4	
	N	No mobile charge carriers/electrons/ions to conduct electricity ✓		
		simple molecular structure/made of N₂ molecules ✓		
		low boiling point or easily broken due to	3	
		intermolecular forces/		
		van der Waals' forces ✓		
	QW	C: At least 2 complete sentences in which the meaning is clear. ✓	1	F4 07
				[12]

Plymstock School 17

37.  $CO_2$ : correct covalent bonds around carbon  $\checkmark$ 

outer shell electrons correct ✓
(must be 'dot AND cross' or electron source clearly shown
(different coloured for source?)

correct dot and crosses ✓
correct charges ✓

[2]

[2]

[6]

[3]

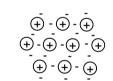
39. uneven distribution of electrons ✓ instantaneous /oscillating/changing/temporary/transient/ dipole on one atom ✓ causes an induced/resultant dipole on another molecule/atom ✓ chlorine gas; bromine liquid; iodine solid/ volatility decreases from Cl<sub>2</sub> → Br<sub>2</sub> → I<sub>2</sub>/

boiling point increases from  $Cl_2 \rightarrow Br_2 \rightarrow I_2/$ stronger forces are broken from  $Cl_2 \rightarrow Br_2 \rightarrow I_2 \checkmark$ number of electrons increases down group  $\checkmark$ 

greater/more van der Waals' forces / induced dipole-dipole interactions / forces between the molecules  $\checkmark$ 

**40.** (i)

38.



positive ions  $\checkmark$  electrons  $\checkmark$  (must be labelled) 2

(ii) electrons move ✓ 1

**41.** simple molecular ✓ 2 [2]

```
42.
      (i)
             Cl_2 + 2I^- \rightarrow I_2 + 2Cl^- \checkmark \checkmark
                                                                                                      2
             1 mark for species.
             1 mark for balancing
             Cl atom is smaller/has less shells \checkmark
      (ii)
                                                                                                      2
             electron to be captured will be attracted more \checkmark
                                                                                                                  [4]
°Ø43.
             (i)
                                          H bonding from O of 1 H<sub>2</sub>O molecule to H of another \checkmark
             dipoles shown ✓ with lone pair involved in bond ✓
                                                                                                      3
      (ii)
             Two properties from:
             Ice is lighter than water/ max density at 4°C ✓
             explanation: H bonds hold H2O molecules apart
                           / open lattice in ice
                           / H-bonds are longer ✓
             Higher melting/boiling point than expected ✓
             explanation:
                    strength of H bonds that need to be broken ✓
                    must imply that intermolecular bonds are broken
             High surface tension/viscosity ✓
                              strength of H bonds across surface ✓
             explanation
                                                                                                      4
                                                                                                                  [7]
      NH<sub>3</sub>: 107° ✓ (range 106 – 108°)
44.
      electron pairs repel other electron pairs ✓
      lone pair has more repulsion 🗸
      electron pairs get as far apart as possible \checkmark
                                                                                                                  [4]
      shared pair ✓ of electrons ✓
45.
      i.e. 'shared electrons' is worth 1 mark. pair of electrons
      for second mark
                                                                                                                  [2]
```

46.	$H_2O$ :	all correct including lone pairs around O ✓				
	CO <sub>2</sub> :	correct covalent bonds around carbon ✓ lone pairs added around oxygen atoms ✓				
	(must be 'dot AND cross' or electron source clearly shown					
	(airre	erent coloured for source is OK)	[;	3]		
47.	(i)	molecule shown as non-linear ✓				
		angle: 104 - 105°✓				
		molecule shown as linear ✓	4			
	(ii)	angle: 180° ✓				
		shape of H <sub>2</sub> O shape of CO <sub>2</sub>				
		Electron pairs repel/groups (or regions) of electrons repel/electron pairs get as far apart as possible ✓	2			
		Oxygen in water surrounded by 4 areas of electron density/2 bonds and 2 lone pairs  AND				
		Carbon in $CO_2$ surrounded by 2 regions of electron density/2 double bonds $\checkmark$				
			[6	6]		
`(48.	(i)	Attraction of electrons ✓ in a bond ✓ towards an atom	2			
(40.		CO <sub>2</sub> is symmetrical/H <sub>2</sub> O is not symmetrical ✓	<u>L</u>			
	(ii)	In CO <sub>2</sub> , dipoles cancel/in H <sub>2</sub> O, the dipoles don't cancel $\checkmark$	2			
		2 7 1		4]		
49.	(i)					
		$\begin{array}{ccc} & \bar{\oplus} & \bar{-} \\ & \bar{\ominus} & \bar{-} \\ & $				
		$\oplus$ $-\oplus$ $-\overline{\oplus}$ $-\overline{\oplus}$				
		<b>⊕</b> - <b>⊕</b> - <b>⊕</b>				
		positive ions/cations ✓ and negative electrons ✓ Can be described in words only for both marks	2			
	(ii)	contain free/mobile/delocalised electrons ✓	1			
	(11)	contain free/mobile/delocalised electrons v		3]		
50.	(i)	shared <b>pair of</b> ✓ electrons ✓	2			

i.e. 'shared electrons' is worth 1 mark. Pair of electrons for second mark

van der Waals' forces from oscillating dipoles/ temporary

dipoles/ transient dipoles/ instantaneous dipoles ✓

caused by uneven distribution of electrons ✓

leading to induced dipoles <

(ii) correct dot-and cross diagram ✓ 1 [3] 51. (i) electrostatic attraction ✓ between oppositely charged ions < 2 (charged or electrostatic for 1st mark) (ii) correct dot-and cross diagram ✓ 2 correct charges ✓  $Mg^{2+} + 2e^{-} \checkmark$ (iii) Mg 2F<sup>-</sup> ✓ 2  $F_2 + 2e^ \rightarrow$ -sign not required with electron solid: ions cannot move /in fixed positions in lattice ✓ (iv) solution: ions are free to move ✓ 2 [8] 52. Η2Ο H bonding from O of 1 molecule to H of another ✓ dipoles shown or described ✓ 3 with lone pair of O involved in the bond ✓  $CH_4$ 

3

[6]

Two properties from: Ice is less dense/lighter than water/floats on water/ max density at 4°C ✓	
explanation: H bonds hold H <sub>2</sub> O molecules apart  / open lattice in ice  / H-bonds are longer ✓	2
Higher melting/boiling point than expected ✓  Not just high  Accept: 'unusually high/strangely high/relatively high'  explanation: H bonds need to be broken ✓  must imply that intermolecular bonds are broken	2
High surface tension ✓  explanation strength of H bonds across surface ✓  mark 2 properties only → 4 max  QoWC over whole question  legible text with accurate spelling, punctuation and grammar ✓	1

[5]

**53.**